

# Free Crochet Pattern Lion Brand® Wool-Ease®Thick & Quick® Granny Square Dog Sweater Pattern Number: 60540



# Free Crochet Pattern from Lion Brand Yarn Lion Brand<sup>®</sup> Wool-Ease<sup>®</sup>Thick & Quick<sup>®</sup> Granny Square Dog Sweater

Pattern Number: 60540

SKILL LEVEL: Easy

**SIZE:** Small, Medium, Large, 1X

Finished Chest 11¼ (19½, 25½, 30½) in. [28.5 (49.5, 65, 77.5) cm]

**Finished Length** 10<sup>1</sup>/<sub>2</sub> (17, 22<sup>1</sup>/<sub>2</sub>, 27<sup>1</sup>/<sub>2</sub>) in. [26.5 (43, 57, 70) cm]

**Note:** Pattern is written for smallest size with changes for larger sizes in parentheses. When only one number is given, it applies to all sizes. To follow pattern more easily, circle all numbers pertaining to your size before beginning.

#### CORRECTIONS: None

## MATERIALS

- 640-132 Lion Brand Wool-Ease® Thick & Quick: Lemongrass 1 (1,2,3) Ball
- Lion Brand Crochet Hook Size P-15
- Large-Eye Blunt Needles (Set of 6)

## GAUGE:

6 hdc + 5 rows = 4 in. [10 cm]. BE SURE TO CHECK YOUR GAUGE.

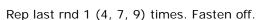
#### BACK

Ch 4; join with sl st in first ch to form a ring.

**Rnd 1:** Ch 2 (counts as hdc), hdc in ring, \*ch 2, 2 hdc in ring; rep from \* 2 more times, ch 2; join with sl st in top of beg ch.

**Rnd 2:** SI st to first ch-2 sp, ch 2 (counts as hdc here and throughout), hdc in same ch-2 sp, \*ch 2, 2 hdc in same ch-2 sp, ch 1, 2 hdc in next ch-2 sp; rep from \* 2 more times, ch 2, 2 hdc in same ch-2 sp, ch 1; join with sI st in top of beg ch.

**Rnd 3:** SI st to first ch-2 sp, ch 2, hdc in same ch-2 sp, \*ch 2, 2 hdc in same ch-2 sp, (ch 1, 2 hdc in next ch-sp) 2 times; rep from \* 2 more times, ch 2, 2 hdc in same ch-2 sp, ch 1, 2 hdc in next ch-sp, ch 1; join with sI st in top of beg ch. **Rnd 4:** SI st to first ch-2 sp, ch 2, hdc in same ch-2 sp, \*ch 2, 2 hdc in same ch-2 sp, ch 1, (2 hdc in next ch-sp, ch1) across to next ch-2 sp, 2 hdc in ch-2 sp; rep from \* 2 more times, ch 2, 2 hdc in same ch-2 sp, (ch 1, 2 hdc in next ch-sp) across to beg ch. (ch 1; join with sI st in top of beg ch.



#### UNDERPIECE

Work as for Back for 2 (4, 5, 6) rnds. Do not fasten off.

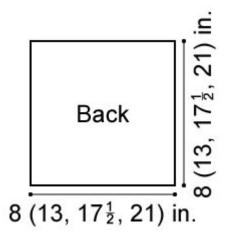
#### Neck

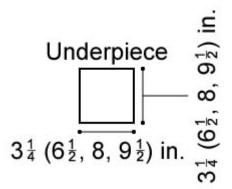
SI st to first ch-2 sp.

**Rnd 1:** Ch 2, hdc in each hdc and ch-sp on one edge of Underpiece, hdc in each hdc and ch-sp along one edge of Back; join with sl st in top of beg ch. **Rnd 2:** Ch 2, hdc in each hdc around; join with sl st in top of beg ch. Rep last rnd 1 (3, 4, 6) more times. Fasten off.

#### FINISHING

Sew sides of Underpiece to Back, leaving 2  $(2\frac{1}{2}, 3, 3\frac{1}{2})$  in. [5 (6.5, 7.5, 9) cm] open on each side for legs.





ABBREVIATIONS / REFERENCES Click for explanation and illustration	
beg = begin(s)(ning)	ch(s) = chain(s)
ch-space = space previously made	hdc = half double crochet
rep = repeat(s)(ing)	rnd(s) = round(s)
sl = slip	st(s) = stitch(es)
<u>WS = wrong side</u>	

Learn to crochet instructions: http://learnToCrochet.LionBrand.com

Every effort has been made to have the knitting and crochet instructions accurate and complete. We cannot be responsible for variance of individual knitters and crocheters, human errors, or typographical mistakes.



\*<u>Wool-Ease<sup>®</sup> Thick & Quick<sup>®</sup></u> (Article #640) is the super bulky member of the Wool-Ease family. It has the feel, warmth and softness of wool with the easy care of acrylic. It is packaged in 6 oz/170g, 106 yd/97m skeins. Solids, Heathers, Twists: 80% acrylic, 20% wool; Wheat: 86% acrylic, 10% wool, 4% rayon

We want your project to be a success! If you need help with this or any other Lion Brand pattern, e-mail support is available 7 days per week. Just click <u>here</u> to explain your problem and someone will help you!

# For hundreds of free patterns, visit our website <a href="http://www.LionBrand.com">www.LionBrand.com</a> To order visit our website <a href="http://www.e-yarn.com">www.e-yarn.com</a> or call: (800) 258-YARN (9276) any time!

Copyright ©1998-2005 Lion Brand Yarn Company, all rights reserved. No pattern or other material may be reproduced -- mechanically, electronically, or by any other means, including photocopying -- without written permission of Lion Brand Yarn Company. If you would like to send a copy of this page to someone, click <u>here</u> and we will be happy to do it for you.